الجزيرة كابيتال الجزيرة للأسواق المالية ALJAZIRA CAPITAL

Growth driven by rising cargo handling volumes and expansion of logistic business but at lower margins due to change in revenue mix and pricing revision.

SAL Saudi Logistics Services Co. (SAL) witnessed an exceptional year in terms of volumes in FY24 due to favorable impact from Red Sea issue. Volumes are expected to normalize in FY25E and resume growth FY26E onwards, as long-term growth drivers remain intact supported by the National Transport & Logistics Strategy. We forecast SAL's cargo volumes to grow at CAGR of 9.3% during FY24-FY29E. Moreover, the company is set to expand its logistic business significantly with a planned investment of SAR 4bn. Cargo volume growth and expansion of logistic business are expected to drive FY24-29E revenue CAGR of 11.4%. However, the shift in revenue mix towards low-margin logistic business, anticipated sustained pricing pressure in air cargo and higher finance costs are likely to drag margins (net margin to decrease from 40.5% in FY24 to 34.8% in FY29E). We forecast net income to grow at CAGR of 8.2% to SAR 981mn by FY29E. Based on our revised estimates accounting for the recent developments such extension major contracts at lower prices, upcoming margin pressure from a big expansion in logistic business and expected normalization of volumes post exceptional surge in FY24, we cut our TP on SAL to SAR 186/share but keep the "Neutral" recommendation.

Q4-24 earnings declined Y/Y, as Q4-23 was supported by a positive Red Sea impact: SAL's net profit declined 21.3% Y/Y in Q4-24 to SAR 142mn, below our estimate of SAR 179mn. The deviation from our estimate was primarily due to lower-than-expected revenue along with significantly lower GP and operating margin. Revenue was flat at SAR 409mn (-0.5% Y/Y) and missed our estimate of SAR 443mn. The topline was benefited in Q4-23 from sea to air shift of shipments due to the Red Sea conflict. Gross margin contracted to 54.6% from 59.1% in Q4-23 and was below our estimate of 57.1%. The operating margin was further weighed by the higher OPEX, coming at 37.9% vs. 49.5% in Q4-23 and our estimate of 42.9%.

Cargo volumes to normalize in FY25E, downward negotiation of prices for major clients and changing cargo mix; revenue growth to pick up the pace FY26E onwards: SAL witnessed exceptional volume gains in FY24 due to the shifting of some freight to air route due to Red Sea (particularly in Q1-24). Moreover, landside revenue also benefited due to high security checks during this period. As the Red Sea impact has waned, we expect volumes to normalize in FY25E with modest growth of 3.2% Y/Y. On the pricing side, we expect pressure on revenue per ton to continue in the near term after a decline in FY24 and remain steady thereafter. Revenue per ton is expected to be hit by 1) the recent extension of contracts by SAL with three major clients at lower prices, 2) changing cargo mix with rising e-commerce contribution and 3) steady landside prices. Thus, we expect revenue growth to slow down in FY25E to 3.3%, with the impact of slower volume growth and pricing pressure partially offset by continued expansion of Logistic segment. Nevertheless, we see acceleration in both volumes and revenue from FY26E onwards. The cargo volume growth in the long term will be fueled by the National Transport & Logistics Strategy that focuses on establishing the Kingdom as a global logistics hub connecting Africa, Asia and Europe. Under the strategy both Saudia and Riyadh Air are expected to increase their connections to several locations globally that will support cargo volume growth. The rising consumption of perishable and non-perishable goods domestically would drive cargo demand. SAL, with 92% of the market share, is expected attract majority of the volumes and benefit from expanding Saudi cargo handling market. The company's planned expansion of its warehousing capacity at Jeddah (936,000 tons), Riyadh (806,000 tons) and Dammam (163,000 tons) aligns with expected demand growth and will help maintain the market position. We forecast SAL's cargo volumes to grow at CAGR of 9.3% during FY24-FY29E to reach 1.5mn tons, translating into the segment revenue CAGR of 9.1% during the same period.

Recommendation	Neutral
Target Price (SAR)	186.0
Upside / (Downside)*	6.3%

Source: Tadawul *prices as of 7th of April 2025

Key Financials

in SAR mn, (unless specified)	FY23	FY24	FY25E	FY26E	
Revenues	1,456	1,634	1,688	1,900	
Growth %	19.1%	12.2%	3.3%	12.5%	
Gross Profit	776	915	908	1,037	
Net Income	510	661	622	697	
Growth %	40.6%	29.8%	-6.0%	12.1%	
EPS	6.37	8.27	7.77	8.71	
DPS	4.40	5.99	5.75	6.50	
Source: Company reports, Aljazira Capital Research					

Key Ratios

	FY23	FY24	FY25E	FY26E
Gross Margin	53.3%	56.0%	53.8%	54.6%
Net Margin	35.0%	40.5%	36.8%	36.7%
ROE	44.2%	50.2%	41.9%	42.2%
ROA	15.5%	20.3%	19.1%	18.9%
P/E (x)	30.5	30.6	22.5	20.1
P/B (x)	12.6	14.4	9.0	8.0
EV/EBITDA (x)	22.9	24.8	18.1	15.7
Dividend Yield	2.3%	2.4%	3.3%	3.7%

Source: Company reports, Aljazira Capital Research

Key Market Data

Market Cap (SAR bn)	14.0
YTD%	-30.7%
52 weeks (High)/(Low)	328.0/174.8
Share Outstanding (bn)	80.0
Source: Company reports Aliazira Capital B	esearch

Price Performance



Source: Tadawul, AlJazira Capital Research

Head of Sell-Side Research Jassim Al-Jubran +966 11 2256248 j.aljabran@aljaziracapital.com.sa



April 2025 SAL Saudi Logistics Services Co. Investment Update



Proposed SAR 4bn logistic zone in Falcon City to drive Logistic segment expansion: SAL plans to set up logistic zone in Falcon City in Riyadh with an investment of SAR 4bn as a part of Shareek program. The first phase of the project (covering ~700k sq.m.) is expected to be completed by FY27, while the entire project completion is anticipated by FY31. This project will significantly enhance SAL's logistic division's capacity and help the company strengthen its position in a highly fragmented industry by providing an edge over smaller players. Moreover, ongoing infrastructure developments such as storage facilities and fulfillment centers in Riyadh (46k sq.m. by Q2-25) and Jeddah (62k sq.m. by Q1-26) will help the growth in Logistic segment. We forecast Logistic segment's revenue to expand at a CAGR of 20.9% during FY24-29E.

Higher contribution from low-margin logistic business, contracts revisions and changing volume mix in air cargo to take a toll on margins: Expected strong growth in Logistic segment is likely to increase the segment's contribution to total revenue from 17% in FY24 to ~25% in FY29E. With low EBIT margin in the range of 6-8% vs. Handling EBIT margins of ~50%, higher contribution from Logistic segment is expected to weigh on overall margins. Moreover, the pressure on airside prices due to revision of contracts with major clients and rising e-commerce volume (which typically have lower pricing) is expected to add to the margin pressure. However, anticipated volume growth is likely to partially compensate as a major portion of the cost is fixed in the Handling segment. We forecast the gross margin to squeeze from 56.0% in FY24 to 54.0% in FY29E, while operating margin is expected to decrease from 43.4% to 40.6% in FY29E.

Elevated CAPEX may strain FCF temporarily, but strong OCF generation supports healthy dividend payout: SAL's capacity expansion plans would demand intensified CAPEX in coming years – SAR 4bn for the logistic zone in addition to previously planned combined SAR 1.1bn for cargo handling capacity expansion. The elevated CAPEX would exert pressure on the company's free cash flow (FCF) for some time. We expect FCF to be negative in FY26E and FY27E before recovering in the years ahead. Despite the temporary pressure on FCF, SAL will be able to maintain a healthy dividend payout averaging around 75% during FY24-29E due to its robust operating cash generation.

Balance sheet strength supports expansion plans with ability to leverage further: As of December 2024, SAL had net cash position and debt/equity ratio of 1.0x. We assume the company to fund 75% of the logistic zone's investment through debt. Thus, we forecast the debt/ equity ratio to reach 1.5x by FY29E. SAL participation in the Shareek program may help it with better financing terms. Nevertheless, we forecast finance expenses to increase from SAR 74mn in FY24 to SAR 122mn in FY29E

AJC view and valuation: We expect SAL to capitalize on strong growth opportunities, driven by government-led strategic initiatives and its solid business fundamentals. With rising sector demand, the company is well-positioned to leverage its market leadership for sustained expansion. However, the expected significant shift in the revenue mix would lead to lower gross and operating margins in the future. Moreover, an elevated debt level to support CAPEX will drag net income due to increased finance costs. We forecast a net income CAGR of 8.2% during FY24-29E, on the back of revenue robust CAGR 11.4% but impacted by contraction in margins. We value SAL assigning 50% weight to DCF (2.5% terminal growth and 9.7% WACC), while we assign 50% weight each to PE (25.0x) based on FY25E EPS. We cut our TP on SAL to SAR 184.0/share. We maintain our "**Neutral**" rating on the stock.

Blended Valuation

Valuation Summary	Fair Value	Weight	Weighted Average
DCF	178	50%	89
P/E (25.0x FY25E EPS)	194	50%	97
Weighted average 12-month TP			186.0
Current market price (SAR /share)			175.0
Expected Capital Gain			6.3%

Source: AlJazira Capital Research

2

Fig.1 Cargo volume (000 tons) and Y/Y growth revenues $% \left({\left({{{\rm{T}}_{\rm{T}}} \right)_{\rm{T}}} \right)_{\rm{T}} \right)_{\rm{T}}$

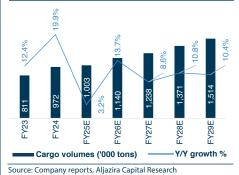
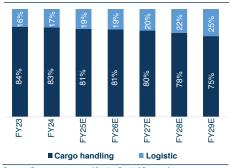
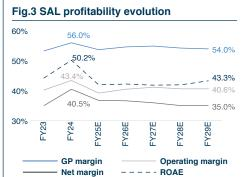


Fig.2 Revenue mix trend







Source: Company reports, Aljazira Capital Research



3

SAL Saudi Logistics Services Co.

Investment Update

Key Financials



Amount in USD mn, unless otherwise specified	FY21	FY22	FY23	FY24	FY25F	FY26F	FY27F	FY28F	FY29F
Income statement									
Revenues	962	1,223	1,456	1,634	1,688	1,900	2,133	2,434	2,801
Y/Y	13.6%	27.1%	19.1%	12.2%	3.3%	12.5%	12.3%	14.2%	15.0%
Cost	(476)	(632)	(680)	(719)	(781)	(863)	(961)	(1,113)	(1,288)
Gross profit	486	591	776	915	908	1,037	1,172	1,321	1,513
Gross margin	50.5%	48.3%	53.3%	56.0%	53.8%	54.6%	55.0%	54.3%	54.0%
Sales and distribution expenses	(28)	(30)	(33)	(48)	(52)	(54)	(58)	(64)	(71)
General and administrative expenses	(137)	(147)	(142)	(176)	(192)	(211)	(235)	(265)	(302)
Operating profit	345	427	586	709	662	770	877	989	1,136
Y/Y	10.9%	23.5%	37.4%	21.0%	-6.7%	16.3%	13.9%	12.8%	14.8%
Operating margin	35.9%	34.9%	40.3%	43.4%	39.2%	40.5%	41.1%	40.6%	40.6%
Finance expense	(70)	(75)	(87)	(74)	(69)	(82)	(97)	(109)	(122)
Income before zakat	279	370	551	694	653	732	807	897	1,031
Zakat	(3)	(8)	(41)	(33)	(31)	(35)	(39)	(43)	(49)
Net income	276	362	510	661	622	697	768	854	981
Y/Y	15.9%	31.5%	40.6%	29.8%	-6.0%	12.1%	10.2%	11.3%	14.9%
Net margin	28.6%	29.6%	35.0%	40.5%	36.8%	36.7%	36.0%	35.1%	35.0%
EPS (SAR)	3.44	4.53	6.37	8.27	7.77	8.71	9.60	10.68	12.27
DPS (SAR)	2.25	3.81	4.40	5.99	5.75	6.50	7.25	8.00	9.25
Balance sheet									
Assets									
Cash & equivalent	492	940	710	1,362	1,091	688	466	503	643
Trade receivables	185	233	391	480	460	479	497	546	606
Other current assets	538	178	551	124	146	162	181	205	235
Total current assets	1,215	1,351	1,652	1,966	1,696	1,329	1,144	1,254	1,484
Property plant & equipment	659	705	709	720	1,037	2,278	3,348	4,021	4,475
Other non-current assets	1,299	1,227	912	534	529	523	517	510	503
Total assets	3,173	3,284	3,285	3,232	3,262	4,131	5,009	5,785	6,462
Liabilities & owners' equity									
Current portion of long term loan	-	-	36	57	67	67	67	77	77
Total current liabilities	317	344	385	487	423	436	445	484	535
Long-term loan	500	500	567	560	497	1,180	1,863	2,386	2,768
Total non-current liabilities	1,894	1,866	1,665	1,343	1,275	1,954	2,635	3,158	3,542
Paid -up capital	800	800	800	800	800	800	800	800	800
Statutory reserves	28	64	115	115	177	177	177	177	177
Retained earnings	155	227	333	501	601	778	966	1,180	1,421
Total owners' equity	962	1,073	1,234	1,402	1,564	1,741	1,929	2,143	2,385
Total equity & liabilities	3,173	3,284	3,285	3,232	3,262	4,131	5,009	5,785	6,462
Cashflow statement									
Operating activities	309	556	696	735	670	879	1,016	1,133	1,291
Investing activities	(528)	282	(596)	440	(390)	(1,406)	(1,303)	(950)	(755)
Financing activities	(4)	(389)	(329)	(519)	(551)	124	64	(146)	(396)
Change in cash	(223)	448	(230)	655	(271)	(403)	(222)	37	140
Ending cash balance	492	940	710	1,362	1,091	688	466	503	643
Key fundamental ratios									
Liquidity ratios			4.0	4.0	4.0	0.4			
Current ratio (x)	3.8	3.9	4.3	4.0	4.0	3.1	2.6	2.6	2.8
Profitability ratios	E0 E0/	40.00/	E0.00/	EC 00/	E0.00/	E4 60/	EE 00/	E4.00/	E4.00/
Gross profit margin	50.5%	48.3%	53.3%	56.0%	53.8%	54.6%	55.0%	54.3%	54.0%
Operating margin	35.9%	34.9%	40.3%	43.4%	39.2%	40.5%	41.1%	40.6%	40.6%
EBITDA margin	47.3%	44.6%	49.5%	49.9%	46.5%	51.3%	54.1%	53.9%	53.0%
Net profit margin Beturn on assets	28.6% 9.0%	29.6%	35.0% 15.5%	40.5% 20.3%	36.8%	36.7% 18.9%	36.0% 16.8%	35.1% 15.8%	35.0% 16.0%
Return on assets		11.2%	15.5%	20.3%	19.1%	18.9%	16.8%	15.8%	16.0%
Return on equity	31.2%	35.6%	44.2%	50.2%	41.9%	42.2%	41.8%	42.0%	43.3%
Market/valuation ratios	515.4			10.4	0.4	0.0	7.0	0.0	0.0
EV/sales (x)	NM	NM	11.4	12.4	8.4	8.0	7.6	6.8	6.0
EV/EBITDA (x)	NM	NM 4 F	22.9	24.8	18.1	15.7	14.0	12.7	11.4
EPS (SAR)	3.4	4.5	6.4	8.3	7.8	8.7	9.6	10.7	12.3
BVPS (SAR)	12.0	13.4	15.4	17.5	19.6	21.8	24.1	26.8	29.8
DPS (SAR)	2.25	3.81	4.40	5.99	5.75	6.50	7.25	8.00	9.25
Market price (SAR)*	NM	NM	194	253	175	175	175	175	175
Market-Cap (SAR mn)	NM	NM	15,552	20,208	14,000	14,000	14,000	14,000	14,000
P/E ratio (x)	NM	NM	30.5	30.6	22.5	20.1	18.2	16.4	14.3
P/BV ratio (x)	NM	NM	12.6	14.4	9.0	8.0	7.3	6.5	5.9
Dividend yield	NM	NM	2.3%	2.4%	3.3%	3.7%	4.1%	4.6%	5.3%





Head of Sell-Side Research - Director

Jassim Al-Jubran

+966 11 2256248

j.aljabran@aljaziracapital.com.sa

RESEARCH DIVISION

RESEARCH DIVISION

RATING TERMINOLOGY AlJazira Capital, the investment arm of Bank AlJazira, is a Shariaa Compliant Saudi Closed Joint Stock company and operating under the regulatory supervision of the Capital Market Authority. AlJazira Capital is licensed to conduct securities business in all securities business as authorized by CMA, including dealing, managing, arranging, advisory, and custody. AlJazira Capital is the continuation of a long success story in the Saudi Tadawul market, having occupied the market leadership position for several years. With an objective to maintain its market leadership position, AlJazira Capital is expanding its brokerage capabilities to offer further value-added services, brokerage across MENA and International markets, as well as offering a full suite of securities business.

- 1. Overweight: This rating implies that the stock is currently trading at a discount to its 12 months price target. Stocks rated "Overweight" will typically provide an upside potential of over 10% from the current price levels over next twelve months.
- 2. Underweight: This rating implies that the stock is currently trading at a premium to its 12 months price target. Stocks rated "Underweight" would typically decline by over 10% from the current price levels over next twelve months.
- 3. Neutral: The rating implies that the stock is trading in the proximate range of its 12 months price target. Stocks rated "Neutral" is expected to stagnate within +/- 10% range from the current price levels over next twelve months.
- 4. Suspension of rating or rating on hold (SR/RH): This basically implies suspension of a rating pending further analysis of a material change in the fundamentals of the company.

Disclaimer

The purpose of producing this report is to present a general view on the company/economic sector/economic subject under research, and not to recommend a buy/sell/hold for any security or any other assets. Based on that, this report does not take into consideration the specific financial position of every investor and/or his/her risk appetite in relation to investing in the security or any other assets, and hence, may not be suitable for all clients depending on their financial position and their ability and willingness to undertake risks. It is advised that every potential investor seek professional advice from several sources concerning investment decision and should study the impact of such decisions on his/her financial/legal/tax position and other concerns before getting into such investments or liquidate them partially or fully. The market of stocks, bonds, macroeconomic or microeconomic variables are of a volatile nature and could witness sudden changes without any prior warning, therefore, the investor in securities or other assets might face some unexpected risks and fluctuations. All the information, views and expectations and fair values or target prices contained in this report have been compiled or arrived at by Al-Jazira Capital from sources believed to be reliable, but Al-Jazira Capital has not independently verified the contents obtained from these sources and such information may be condensed or incomplete. Accordingly, no representation or warranty, express or implied, is made as to, and no reliance should be placed on the fairness, accuracy, completeness or correctness of the information and opinions contained in this report. Al-Jazira Capital shall not be liable for any loss as that may arise from the use of this report or its contents or otherwise arising in connection therewith. The past performance of any investment is not an indicator of future performance. Any financial projections, fair value estimates or price targets and statements regarding future prospects contained in this document may not be realized. The value of the security or any other assets or the return from them might increase or decrease. Any change in currency rates may have a positive or negative impact on the value/return on the stock or securities mentioned in the report. The investor might get an amount less than the amount invested in some cases. Some stocks or securities maybe, by nature, of low volume/trades or may become like that unexpectedly in special circumstances and this might increase the risk on the investor. Some fees might be levied on some investments in securities. This report has been written by professional employees in Al-Jazira Capital, and they undertake that neither them, nor their wives or children hold positions directly in any listed shares or securities contained in this report during the time of publication of this report, however, The authors and/or their wives/children of this document may own securities in funds open to the public that invest in the securities mentioned in this document as part of a diversified portfolio over which they have no discretion. This report has been produced independently and separately by the Research Division at Al-Jazira Capital and no party (in-house or outside) who might have interest whether direct or indirect have seen the contents of this report before its publishing, except for those whom corporate positions allow them to do so, and/or third-party persons/institutions who signed a non-disclosure agreement with Al-Jazira Capital. Funds managed by Al-Jazira Capital and its subsidiaries for third parties may own the securities that are the subject of this document. Al-Jazira Capital or its subsidiaries may own securities in one or more of the aforementioned companies, and/or indirectly through funds managed by third parties. The Investment Banking division of Al-Jazira Capital maybe in the process of soliciting or executing fee earning mandates for companies that is either the subject of this document or is mentioned in this document. One or more of Al-Jazira Capital board members or executive managers could be also a board member or member of the executive management at the company or companies mentioned in this report, or their associated companies. No part of this report may be reproduced whether inside or outside the Kingdom of Saudi Arabia without the written permission of Al-Jazira Capital. Persons who receive this report should make themselves aware, of and adhere to, any such restrictions. By accepting this report, the recipient agrees to be bound by the foregoing limitations.

Asset Management | Brokerage | Investment Banking | Custody | Advisory

Head Office: King Fahad Road, P.O. Box: 20438, Riyadh 11455, Saudi Arabia, Tel: 011 2256000 - Fax: 011 2256068